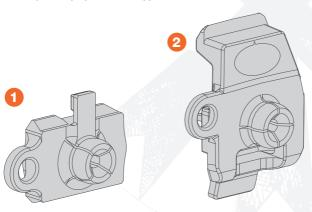


A WARNING: Over-torquing fasteners can damage your mount and will not be covered by warranty.

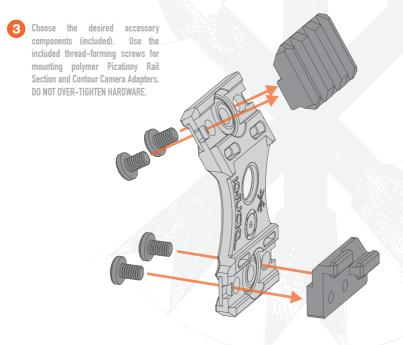
Select the appropriate adapter for the helmet rail. KNUCKLTM includes adapters for both Ops-Core ARCTM and Team Wendy EXFILTM rails.

- 1 Slide ARC™ adapter into ARC™ rail to desired location. Detent tab will snap into recess above the rail.
- Remove the accessory plate and screws from EXFILTM rail. Tip EXFILTM adapter into T-Slot and pivot down until it snaps securely in place in accessory plate recess.



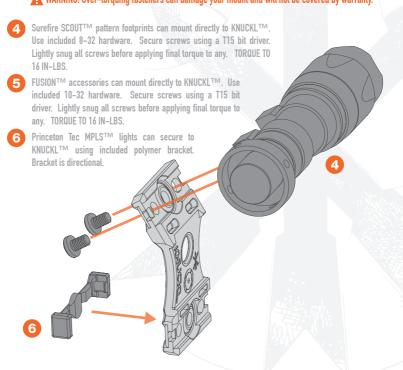


A WARNING: Over-torquing fasteners can damage your mount and will not be covered by warranty.





A WARNING: Over-torquing fasteners can damage your mount and will not be covered by warranty.





A WARNING: Over-torquing fasteners can damage your mount and will not be covered by warranty.

- Press KNUCKL assembly onto the ball joint of the adapter installed on the helmet rail.
- 8 Thread tension screw into ball joint and tighten to desired tension.

